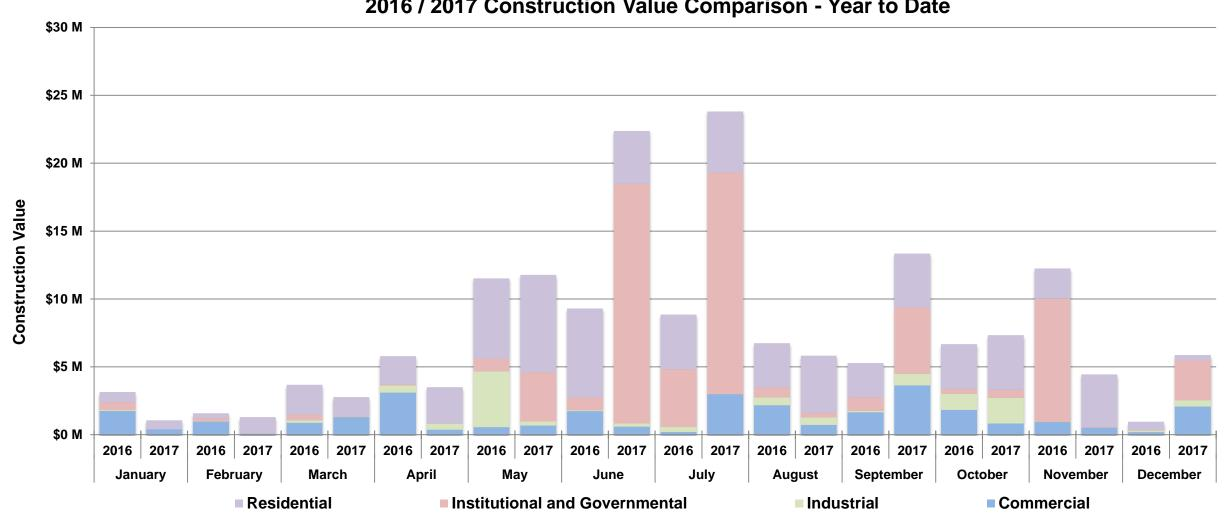
City of Sault Ste. Marie

F.P. Pozzebon, CBCO Chief Building Official



#### **Community Development & Enterprise Services Building Division**

### 2016 / 2017 Construction Value Comparison - Year to Date





# Community Development and Enterprise Services Building Division

Tel: (705) 759-5410 Fax: (705) 541-7165

### **BUILDING PERMITS SUMMARY**

2017/01/01 to 2017/12/31

|   |                    | New Const         | ruction        | A                  | Alterations and   | d Additions     | Total              |                   |                              |  |
|---|--------------------|-------------------|----------------|--------------------|-------------------|-----------------|--------------------|-------------------|------------------------------|--|
| Building Type   | Num<br>of<br>Units | Num of<br>Permits | Value of Work  | Num<br>of<br>Units | Num of<br>Permits | Value of Work   | Num<br>of<br>Units | Num of<br>Permits | Value of Work                |  |
| Commercial  |                    |                   |                |                    |                   |                 |                    |                   |                              |  |
| Hotel, hotel/motel, motor hotel                         | 0                  | 0                 | \$0.00         | 0                  | 5                 | \$31,000.00     | 0                  | 5                 | \$31,000.00                  |  |
| Indoor recreational building                            | 0                  | 0                 | \$0.00         | 0                  | 4                 | \$192,288.15    | 0                  | 4                 | \$192,288.15                 |  |
| Motel, cabin  | 0                  | 0                 | \$0.00         | 0                  | 2                 | \$7,500.00      | 0                  | 2                 | \$7,500.00                   |  |
| Motor vehicle show room (new and used)                  | 0                  | 0                 | \$0.00         | 0                  | 6                 | \$1,064,000.00  | 0                  | 6                 | \$1,064,000.00               |  |
| Office building   | 0                  | 1                 | \$300,000.00   | 3                  | 37                | \$1,993,618.65  | 3                  | 38                | \$2,293,618.65               |  |
| Office complex  | 0                  | 0                 | \$0.00         | 0                  | 5                 | \$168,452.00    | 0                  | 5                 | \$168,452.00                 |  |
| Outdoor recreational building                           | 0                  | 1                 | \$300,000.00   | 0                  | 2                 | \$37,000.00     | 0                  | 3                 | \$337,000.00                 |  |
| Restaurant  | 0                  | 0                 | \$0.00         | 0                  | 9                 | \$425,300.00    | 0                  | 9                 | \$425,300.00                 |  |
| Retail and wholesale outlets                            | 0                  | 0                 | \$0.00         | 0                  | 37                | \$2,751,864.30  | 0                  | 37                | \$2,751,864.30               |  |
| Retail complex  | 0                  | 0                 | \$0.00         | 0                  | 18                | \$3,140,769.03  | 0                  | 18                | \$3,140,769.03               |  |
| Service station,<br>repair garage and<br>specialty shop | 0                  | 1                 | \$3,200,000.00 | 0                  | 4                 | \$515,500.00    | 0                  | 5                 | \$3,715,500.00               |  |
| Special building use                                    | 0                  | 0                 | \$0.00         | 0                  | 1                 | \$20,000.00     | 0                  | 1                 | \$20,000.00                  |  |
| Theatre and performing art center                       | 0                  | 0                 | \$0.00         | 0                  | 2                 | \$36,000.00     | 0                  | 2                 | \$36,000.00                  |  |
| Total:  | 0                  | 3                 | \$3,800,000.00 | 3                  | 132               | \$10,383,292.13 | 3                  | 135               | \$14,183,292.13              |  |
| Industrial  |                    |                   |                |                    |                   |                 |                    |                   |                              |  |
| Maintenance building                                    | 0                  | 0                 | \$0.00         | 0                  | 11                | \$2,453,750.00  | 0                  | 11                | \$2,453,750.00               |  |
| Plant for manufacturing, processing and assembling      | 0                  | 0                 | \$0.00         | 0                  | 2                 | \$231,500.00    | 0                  | 2                 | \$231,500.00                 |  |
|   |                    |                   | 1              |                    |                   | 1               |                    |                   | Generated 2018/01/02 at 9:36 |  |

| Total:   | 64       | 53     | \$18,907,000.00 | 22 | 1589 | \$19,056,316.24 | 86 | 1642   | \$37,963,316.24 |
|--|----------|--------|-----------------|----|------|-----------------|----|--------|-----------------|
| Single House   | 49       | 47     | \$15,457,000.00 | 1  | 1418 | \$14,136,019.58 | 50 | 1465   | \$29,593,019.58 |
| Semi-Detached or<br>Double (side by<br>side), single-att | 6        | 3      | \$1,550,000.00  | 0  | 29   | \$105,120.56    | 6  | 32     | \$1,655,120.56  |
| Semi-Detached or<br>Double (side by side)<br>- Condomini | 0        | 0      | \$0.00          | 0  | 2    | \$7,500.00      | 0  |        | \$7,500.00      |
| Row House -<br>Condominium                               | 0        | 0      | \$0.00          | 0  |      | \$40,000.00     | 0  | 1      | \$40,000.00     |
| Row House  | 9        | 3      | \$1,900,000.00  | 3  | 79   | \$1,303,655.21  | 12 | 82     | \$3,203,655.21  |
| Apartment -<br>Condominium                               | 0        | 0      | \$0.00          | 0  | 2    | \$151,000.00    | 0  | 2      | \$151,000.00    |
| Apartment  | 0        | 0      | \$0.00          | 18 | 58   | \$3,313,020.89  | 18 | 58     | \$3,313,020.89  |
| Residential  |          |        |                 |    |      |                 |    |        |                 |
| Total:   |          |        | \$0.00          |    | 46   | \$46,531,758.00 |    | 46     | \$46,531,758.00 |
| University   | 0        | 0      | \$0.00          | 0  | 3    | \$3,539,127.00  | 0  | 3      | \$3,539,127.00  |
| Secondary school,<br>high school, junior<br>high school  | 0        | 0      | \$0.00          | 0  | 5    | \$2,178,092.00  | 0  | 5      | \$2,178,092.00  |
| Religious building                                       | 0        | 0      | \$0.00          | 0  | 7    | \$1,971,919.00  | 0  | 7      | \$1,971,919.00  |
| Post-secondary nstitution                                | 0        | 0      | \$0.00          | 0  | 3    | \$14,816,338.00 | 0  | 3      | \$14,816,338.00 |
| Library, museum, art gallery, aquarium, potanical        | 0        | 0      | \$0.00          | 0  | 1    | \$289,050.00    | 0  |        | \$289,050.00    |
| Government egislative and administration building        | 0        | 0      | \$0.00          | 0  | 2    | \$72,000.00     | 0  | 2      | \$72,000.00     |
| Elementary school, kindergarten                          | 0        | 0      | \$0.00          | 0  |      | \$20,592,059.00 | 0  | 15<br> | \$20,592,059.00 |
| Day care, nursing home, rest home, home for the bl       | 0        | 0      | \$0.00          | 0  | 9    | \$3,066,173.00  | 0  | 9      | \$3,066,173.00  |
| Clinic, health unit                                      | 0        | 0      | \$0.00          | 0  | 1    | \$7,000.00      | 0  | 1      | \$7,000.00      |
| nstitutional a   | nd Gove  | rnment | al              |    |      |                 |    |        |                 |
| Total:   | <u> </u> | 1      | \$50,000.00     |    | 23   | \$4,720,971.00  |    | 24     | \$4,770,971.00  |
| Utility building   | 0        | 0      | \$0.00          | 0  | 4    | \$1,410,877.00  | 0  | 4      | \$1,410,877.00  |
| Storage building   | 0        | 0      | \$0.00          | 0  | 3    | \$450,844.00    | 0  | 3      | \$450,844.00    |
| Primary industry building                                | 0        | 1      | \$50,000.00     | 0  | 3    | \$174,000.00    | 0  | 4      | \$224,000.00    |

Grand Total: 64 57 \$22,757,000.00 25 1790 \$80,692,337.37 89 1847 \$103,449,337.37



# Community Development and Enterprise Services Building Division

Tel: (705) 759-5410 Fax: (705) 541-7165

### **DEMOLITION PERMITS SUMMARY**

2017/01/01 to 2017/12/31

|   |                 |                   | 20               | 17701701        | 10 20 177         | 12/31         |                 |                   |               |  |
|---|-----------------|-------------------|------------------|-----------------|-------------------|---------------|-----------------|-------------------|---------------|--|
|   | No.             | ew Constructi     | on               | A               | Iterations and    | Additions     | Total           |                   |               |  |
| Building Type   | Num of<br>Units | Num of<br>Permits | Value of<br>Work | Num of<br>Units | Num of<br>Permits | Value of Work | Num of<br>Units | Num of<br>Permits | Value of Work |  |
| Commercial  |                 |                   |                  |                 |                   |               |                 |                   |               |  |
| Motor vehicle show room (new and used)                  | 0               | 0                 | \$0.00           | 0               | 1                 | \$10,000.00   | 0               | 1                 | \$10,000.00   |  |
| Office building   | 0               | 0                 | \$0.00           | 0               | 6                 | \$54,310.00   | 0               | 6                 | \$54,310.00   |  |
| Outdoor recreational<br>building                        | 0               | 0                 | \$0.00           | 0               | 1                 | \$50,000.00   | 0               | 1                 | \$50,000.00   |  |
| Retail and wholesale<br>outlets                         | 0               | 0                 | \$0.00           | -2              | 5                 | \$67,399.00   | -2              | 5                 | \$67,399.00   |  |
| Service station, repair<br>garage and specialty<br>shop | 0               | 0                 | \$0.00           | 0               | 2                 | \$6,500.00    | 0               | 2                 | \$6,500.00    |  |
| Total:  | 0               | 0                 | \$0.00           | -2              | 15                | \$188,209.00  | -2              | 15                | \$188,209.00  |  |
| Industrial  |                 |                   |                  |                 |                   |               |                 |                   |               |  |
| Primary industry building                               | 0               | 0                 | \$0.00           | 0               | 1                 | \$30,000.00   | 0               | 1_                | \$30,000.00   |  |
| Storage building  | 0               | 0                 | \$0.00           | 0               | 2                 | \$44,500.00   | 0               | 2                 | \$44,500.00   |  |
| Total:  | 0_              | 0                 | \$0.00           | 0               | 3                 | \$74,500.00   | 0               | 3                 | \$74,500.00   |  |
| Institutional and                                       | l Govern        | nmental           |                  |                 |                   |               |                 |                   |               |  |
| Day care, nursing home, rest home, home for the bl      | 0               | 0                 | \$0.00           | 0               | 1                 | \$500.00      | 0               | 1                 | \$500.00      |  |
| Elementary school,<br>kindergarten                      | 0               | 0                 | \$0.00           | 0               | 2                 | \$140,000.00  | 0               | 2                 | \$140,000.00  |  |
| Post-secondary institution                              | 0               | 0                 | \$0.00           | 0               | 2                 | \$585,000.00  | 0               | 2                 | \$585,000.00  |  |
| Total:  | 0               | 0                 | \$0.00           | 0               | 5                 | \$725,500.00  | 0               | 5                 | \$725,500.00  |  |
| Residential   |                 |                   |                  |                 |                   |               |                 |                   |               |  |
| Apartment   | 0               | 0                 | \$0.00           | -2              | 6                 | \$75,600.00   | -2              | 6                 | \$75,600.00   |  |
| Residential Apartment                                   | 0               | 0                 | \$0.00           | -2              | 6                 | \$75,600.00   | -2              | 6                 | Genera        |  |

| Single House | 0 | 0 | \$0.00 | -17 | 67 | \$280,384.00   | -17 | 67 | \$280,384.00   |
|--------------|---|---|--------|-----|----|----------------|-----|----|----------------|
| Total:       | 0 | 0 | \$0.00 | -19 | 73 | \$355,984.00   | -19 | 73 | \$355,984.00   |
| Grand Total: | 0 | 0 | \$0.00 | -21 | 96 | \$1,344,193.00 | -21 | 96 | \$1,344,193.00 |



# Community Development and Enterprise Services Building Division

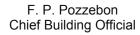
Tel: (705) 759-5410 Fax: (705) 541-7165

### **SIGN PERMITS SUMMARY**

#### 2017/01/01 to 2017/12/31

|   | No              | ew Construction   | on               | Al              | terations and A   | Additions     | Total           |                   |  |
|---|-----------------|-------------------|------------------|-----------------|-------------------|---------------|-----------------|-------------------|--|
| Building Type   | Num of<br>Units | Num of<br>Permits | Value of<br>Work | Num of<br>Units | Num of<br>Permits | Value of Work | Num of<br>Units | Num of<br>Permits | Value of Work                            |
| Commercial  |                 |                   |                  |                 |                   |               |                 |                   |  |
| Hotel, hotel/motel, motor                               | 0               | 0                 | \$0.00           | 0               | 2                 | \$17,200.00   | 0               | 2                 | \$17,200.00                              |
| Indoor recreational<br>building                         | 0               | 0                 | \$0.00           | 0               | 1                 | \$45,000.00   | 0               | 1                 | \$45,000.00                              |
| Motor vehicle show room (new and used)                  | 0               | 0                 | \$0.00           | 0               | 3                 | \$69,200.00   | 0               | 3                 | \$69,200.00                              |
| Office building   | 0               | 0                 | \$0.00           | 0               | 11                | \$37,400.00   | 0               | 11                | \$37,400.00                              |
| Office complex  | 0               | 0                 | \$0.00           | 0               | 1                 | \$7,000.00    | 0               | 1                 | \$7,000.00                               |
| Restaurant  | 0               | 0                 | \$0.00           | 0               | 10                | \$37,500.00   | 0               | 10                | \$37,500.00                              |
| Retail and wholesale<br>outlets                         | 0               | 0                 | \$0.00           | 0               | 144               | \$93,900.00   | 0               | 144               | \$93,900.00                              |
| Retail complex  | 0               | 0                 | \$0.00           | 0               | 20                | \$22,845.00   | 0               | 20                | \$22,845.00                              |
| Service station, repair<br>garage and specialty<br>shop | 0               | 0                 | \$0.00           | 0               | 2                 | \$216,000.00  | 0               | 2                 | \$216,000.00                             |
| Theatre and performing art center                       | 0               | 0                 | \$0.00           | 0               | 1                 | \$200.00      | 0               | 1                 | \$200.00                                 |
| Total:  | 0               | 0                 | \$0.00           | 0               | 195               | \$546,245.00  | 0               | 195               | \$546,245.00                             |
| Industrial  |                 |                   |                  |                 |                   |               |                 |                   |  |
| Maintenance building                                    | 0               | 0                 | \$0.00           | 0               | 11                | \$200.00      | 0               | 11                | \$200.00                                 |
| Total:  | 0               | 0                 | \$0.00           | 0               | 11_               | \$200.00      | 0               | 11                | \$200.00                                 |
| Institutional and                                       | d Govern        | nmental           |                  |                 |                   |               |                 |                   |  |
| Elementary school,<br>kindergarten                      | 0               | 0                 | \$0.00           | 0               | 5                 | \$6,200.00    | 0               | 5                 | \$6,200.00                               |
| Library, museum, art<br>gallery, aquarium,<br>botanical | 0               | 0                 | \$0.00           | 0               | 1                 | \$500.00      | 0               | 1                 | \$500.00                                 |
| Religious building                                      | 0               | 0                 | \$0.00           | 0               | 1                 | \$200.00      | 0               | 1                 | \$200.00<br>Generated 2018/01/02 at 9:36 |

| Total:       | 0 | 0 | \$0.00 | 0 | 7   | \$6,900.00   | 0 | 7   | \$6,900.00   |
|--------------|---|---|--------|---|-----|--------------|---|-----|--------------|
| Residential  |   |   |        |   |     |              |   |     |              |
| Single House | 0 | 0 | \$0.00 | 0 | 9   | \$1,800.00   | 0 | 9   | \$1,800.00   |
| Total:       | 0 | 0 | \$0.00 | 0 | 9   | \$1,800.00   | 0 | 9   | \$1,800.00   |
| Grand Total: | 0 | 0 | \$0.00 | 0 | 212 | \$555,145.00 | 0 | 212 | \$555,145.00 |





# Community Development and Enterprise Services Building Division

Tel: (705) 759-5410 Fax: (705) 541-7165

## **BUILDING PERMITS SUMMARY**

#### 2016/01/01 to 2016/12/31

|   |                    | New Const         | ruction        | A                  | Alterations and   | d Additions     | Total              |                   |                              |  |
|---|--------------------|-------------------|----------------|--------------------|-------------------|-----------------|--------------------|-------------------|------------------------------|--|
| Building Type                                     | Num<br>of<br>Units | Num of<br>Permits | Value of Work  | Num<br>of<br>Units | Num of<br>Permits | Value of Work   | Num<br>of<br>Units | Num of<br>Permits | Value of Work                |  |
| Commercial  |                    |                   |                |                    |                   |                 |                    |                   |                              |  |
| Convention center, exhibition building            | 0                  | 0                 | \$0.00         | 0                  | 2                 | \$39,500.00     | 0                  | 2                 | \$39,500.00                  |  |
| Hotel, hotel/motel, motor hotel                   | 0                  | 0                 | \$0.00         | 0                  | 9                 | \$326,500.00    | 0                  | 9                 | \$326,500.00                 |  |
| Indoor recreational building                      | 0                  | 0                 | \$0.00         | 0                  | 6                 | \$192,355.00    | 0                  | 6                 | \$192,355.00                 |  |
| Motel, cabin                                      | 0                  | 0                 | \$0.00         | 0                  | 1                 | \$12,000.00     | 0                  | 1                 | \$12,000.00                  |  |
| Motor vehicle show room (new and used)            | 0                  | 0                 | \$0.00         | 0                  | 1                 | \$56,000.00     | 0                  | 1                 | \$56,000.00                  |  |
| Office building                                   | 0                  | 1                 | \$1,400,000.00 | 0                  | 52                | \$3,268,029.00  | 0                  | 53                | \$4,668,029.00               |  |
| Office complex                                    | 0                  | 0                 | \$0.00         | 0                  | 5                 | \$1,442,000.00  | 0                  | 5                 | \$1,442,000.00               |  |
| Other accommodation                               | 0                  | 0                 | \$0.00         | 0                  | 1                 | \$19,000.00     | 0                  | 1                 | \$19,000.00                  |  |
| Outdoor recreational building                     | 0                  | 0                 | \$0.00         | 0                  | 2                 | \$3,500.00      | 0                  | 2                 | \$3,500.00                   |  |
| Restaurant  | 0                  | 1                 | \$500,000.00   | 0                  | 15                | \$2,650,925.00  | 0                  | 16                | \$3,150,925.00               |  |
| Retail and wholesale outlets                      | 0                  | 1                 | \$1,500,000.00 | 0                  | 33                | \$1,798,401.74  | 0                  | 34                | \$3,298,401.74               |  |
| Retail complex                                    | 0                  | 0                 | \$0.00         | 0                  | 27                | \$2,209,487.00  | 0                  | 27                | \$2,209,487.00               |  |
| Service station, repair garage and specialty shop | 0                  | 0                 | \$0.00         | 0                  | 3                 | \$36,935.00     | 0                  | 3                 | \$36,935.00                  |  |
| Theatre and performing art center                 | 0                  | 0                 | \$0.00         | 0                  | 4                 | \$517,756.42    | 0                  | 4                 | \$517,756.42                 |  |
| Total:  | 0                  | 3                 | \$3,400,000.00 | 0                  | 161               | \$12,572,389.16 | 0                  | 164               | \$15,972,389.16              |  |
| Industrial  |                    |                   |                |                    |                   |                 |                    |                   |                              |  |
| Maintenance building                              | 0                  | 0                 | \$0.00         | 0                  | 5                 | \$1,326,595.00  | 0                  | 5                 | \$1,326,595.00               |  |
| Plant for   | 0                  | 0                 | \$0.00         | 0                  | 4                 | \$74,850.00     | 0                  | 4                 | \$74,850.00                  |  |
| I   |                    |                   | ı              |                    |                   |                 |                    |                   | Generated 2018/01/02 at 9:37 |  |

| manufacturing,<br>processing and<br>assembling          |          |        |                |    |    |                 |    |    |  |
|---|----------|--------|----------------|----|----|-----------------|----|----|--|
| Primary industry building                               | 0        | 0      | \$0.00         | 0  | 5  | \$418,026.00    | 0  | 5  | \$418,026.00                                     |
| Storage building  | 0        | 1      | \$150,000.00   | 0  | 4  | \$324,880.53    | 0  | 5  | \$474,880.53                                     |
| Transportation terminal                                 | 0        | 0      | \$0.00         | 0  | 6  | \$4,169,223.20  | 0  | 6  | \$4,169,223.20                                   |
| Utility building  | 0        | 2      | \$581,590.00   | 0  | 5  | \$314,428.67    | 0  | 7  | \$896,018.67                                     |
| Total:  | 0        | 3      | \$731,590.00   | 0  | 29 | \$6,628,003.40  | 0  | 32 | \$7,359,593.40                                   |
| Institutional ar  | nd Gover | nmenta | ıl             |    |    |                 |    |    |  |
| Day care, nursing home, rest home, home for the bl      | 0        | 0      | \$0.00         | 0  | 13 | \$325,270.00    | 0  | 13 | \$325,270.00                                     |
| Elementary school, kindergarten                         | 0        | 0      | \$0.00         | 0  | 8  | \$11,331,959.00 | 0  | 8  | \$11,331,959.00                                  |
| Government legislative and administration building      | 0        | 0      | \$0.00         | 0  | 9  | \$2,332,837.00  | 0  | 9  | \$2,332,837.00                                   |
| Hospital  | 0        | 0      | \$0.00         | 0  | 3  | \$203,200.00    | 0  | 3  | \$203,200.00                                     |
| Library, museum, art gallery, aquarium, botanical       | 0        | 0      | \$0.00         | 0  | 4  | \$285,600.00    | 0  | 4  | \$285,600.00                                     |
| Other government building                               | 0        | 0      | \$0.00         | 0  | 3  | \$441,900.00    | 0  | 3  | \$441,900.00                                     |
| Post-secondary institution                              | 0        | 0      | \$0.00         | 0  | 15 | \$1,385,398.00  | 0  | 15 | \$1,385,398.00                                   |
| Religious building                                      | 0        | 0      | \$0.00         | 0  | 7  | \$30,806.84     | 0  | 7  | \$30,806.84                                      |
| Secondary school,<br>high school, junior<br>high school | 0        | 0      | \$0.00         | 0  | 8  | \$1,586,970.00  | 0  | 8  | \$1,586,970.00                                   |
| University  | 0        | 0      | \$0.00         | 0  | 3  | \$762,989.00    | 0  | 3  | \$762,989.00                                     |
| Total:  | 0        | 0      | \$0.00         | 0  | 73 | \$18,686,929.84 | 0  | 73 | \$18,686,929.84                                  |
| Residential   |          |        |                |    |    |                 |    |    |  |
| Apartment   | 0        | 0      | \$0.00         | 39 | 80 | \$4,324,035.41  | 39 | 80 | \$4,324,035.41                                   |
| Apartment -<br>Condominium                              | 0        | 0      | \$0.00         | 0  | 6  | \$64,623.50     | 0  | 6  | \$64,623.50                                      |
| Mobile home   | 0        | 0      | \$0.00         | 0  | 1  | \$2,300.00      | 0  | 1  | \$2,300.00                                       |
| Row House   | 23       | 5      | \$2,700,000.00 | 0  | 16 | \$292,738.55    | 23 | 21 | \$2,992,738.55                                   |
| Row House -<br>Condominium                              | 0        | 0      | \$0.00         | 0  | 1  | \$6,475.00      | 0  | 1  | \$6,475.00                                       |
| Semi-Detached or  | 6        | 4      | \$1,880,000.00 | 1  | 15 | \$81,278.00     | 7  | 19 | \$1,961,278.00<br>Generated 2018/01/02 at 9:37 A |

| Grand Total:                      | 66 | 52 | \$20,469,710.00 | 40 | 1664 | \$55,352,776.11 | 106 | 1716 | \$75,822,486.11 |
|-----------------------------------|----|----|-----------------|----|------|-----------------|-----|------|-----------------|
| Total:                            | 66 | 46 | \$16,338,120.00 | 40 | 1401 | \$17,465,453.71 | 106 | 1447 | \$33,803,573.71 |
| Single House                      | 37 | 37 | \$11,758,120.00 | 0  | 1282 | \$12,694,003.25 | 37  | 1319 | \$24,452,123.25 |
| Double (side by side), single-att | ]  |    |                 |    |      |                 |     |      |                 |



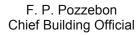
# Community Development and Enterprise Services Building Division

Tel: (705) 759-5410 Fax: (705) 541-7165

### **DEMOLITION PERMITS SUMMARY**

2016/01/01 to 2016/12/31

|                                 |                 |                   | <b>Z</b> (       | 0 10/0 1/0      | 1 10 20 10        | 112/31         |                 |                   |                |
|---------------------------------|-----------------|-------------------|------------------|-----------------|-------------------|----------------|-----------------|-------------------|----------------|
|                                 | Ne              | ew Construction   | on               |                 | Iterations and    | Additions      |                 | Total             |                |
| Building Type                   | Num of<br>Units | Num of<br>Permits | Value of<br>Work | Num of<br>Units | Num of<br>Permits | Value of Work  | Num of<br>Units | Num of<br>Permits | Value of Work  |
| Commercial                      |                 |                   |                  |                 |                   |                |                 |                   |                |
| Office building                 | 0               | 0                 | \$0.00           | 0               | 2                 | \$45,000.00    | 0               | 2                 | \$45,000.00    |
| Office complex                  | 0               | 0                 | \$0.00           | 0               | 1                 | \$10,000.00    | 0               | 1                 | \$10,000.00    |
| Retail and wholesale outlets    | 0               | 0                 | \$0.00           | -2              | 4                 | \$19,000.00    | -2              | 4                 | \$19,000.00    |
| Retail complex                  | 0               | 0                 | \$0.00           | 0               | 1                 | \$100.00       | 0               | 1                 | \$100.00       |
| Total:                          | 0               | 0                 | \$0.00           | -2              | 8                 | \$74,100.00    | -2              | 8                 | \$74,100.00    |
| Industrial                      |                 |                   |                  |                 |                   |                |                 |                   |                |
| Storage building                | 0               | 0                 | \$0.00           | 0               | 1                 | \$35,000.00    | 0               | 1                 | \$35,000.00    |
| Total:                          | 0               | 0                 | \$0.00           | 0               | 1                 | \$35,000.00    | 0               | 1                 | \$35,000.00    |
| Institutional a                 | nd Gove         | rnmenta           | l                |                 |                   |                |                 |                   |                |
| Elementary school, kindergarten | 0               | 0                 | \$0.00           | 0               | 3                 | \$342,000.00   | 0               | 3                 | \$342,000.00   |
| Post-secondary institution      | 0               | 0                 | \$0.00           | 0               | 1                 | \$265,000.00   | 0               | 1                 | \$265,000.00   |
| Religious building              | 0               | 0                 | \$0.00           | 0               | 2                 | \$6,850.00     | 0               | 2                 | \$6,850.00     |
| Total:                          | 0               | 0                 | \$0.00           | 0               | 6                 | \$613,850.00   | 0               | 6                 | \$613,850.00   |
| Residential                     |                 |                   |                  |                 |                   |                |                 |                   |                |
| Apartment                       | 0               | 0                 | \$0.00           | -3              | 4                 | \$319,000.00   | -3              | 4                 | \$319,000.00   |
| Row House                       | 0               | 0                 | \$0.00           | 0               | 1                 | \$100.00       | 0               | 1                 | \$100.00       |
| Single House                    | 0               | 0                 | \$0.00           | -17             | 68                | \$226,500.00   | -17             | 68                | \$226,500.00   |
| Total:                          | 0               | 0                 | \$0.00           | -20             | 73                | \$545,600.00   | -20             | 73                | \$545,600.00   |
| Grand Total:                    | 0               | 0                 | \$0.00           | -22             | 88                | \$1,268,550.00 | -22             | 88                | \$1,268,550.00 |





# Community Development and Enterprise Services Building Division

Tel: (705) 759-5410 Fax: (705) 541-7165

### **SIGN PERMITS SUMMARY**

2016/01/01 to 2016/12/31

|   | l N             | ew Construction   |                  |                 | terations and A   |               | Total           |                   |                             |
|---|-----------------|-------------------|------------------|-----------------|-------------------|---------------|-----------------|-------------------|-----------------------------|
| Building Type                                     | Num of<br>Units | Num of<br>Permits | Value of<br>Work | Num of<br>Units | Num of<br>Permits | Value of Work | Num of<br>Units | Num of<br>Permits | Value of Work               |
| Commercial  |                 |                   |                  |                 |                   |               |                 |                   |                             |
| Hotel, hotel/motel, motor hotel                   | 0               | 0                 | \$0.00           | 0               | 1                 | \$200.00      | 0               | 1                 | \$200.00                    |
| Indoor recreational<br>building                   | 0               | 0                 | \$0.00           | 0               | 1                 | \$14,000.00   | 0               | 1                 | \$14,000.00                 |
| Motel, cabin                                      | 0               | 0                 | \$0.00           | 0               | 1                 | \$200.00      | 0               | 1                 | \$200.00                    |
| Office building                                   | 0               | 0                 | \$0.00           | 0               | 6                 | \$58,000.00   | 0               | 6                 | \$58,000.00                 |
| Restaurant  | 0               | 0                 | \$0.00           | 0               | 4                 | \$52,400.00   | 0               | 4                 | \$52,400.00                 |
| Retail and wholesale outlets                      | 0               | 0                 | \$0.00           | 0               | 129               | \$231,930.00  | 0               | 129               | \$231,930.00                |
| Retail complex                                    | 0               | 0                 | \$0.00           | 0               | 14                | \$22,500.00   | 0               | 14                | \$22,500.00                 |
| Service station, repair garage and specialty shop | 0               | 0                 | \$0.00           | 0               | 1                 | \$62,000.00   | 0               | 1                 | \$62,000.00                 |
| Total:  | 0               | 0                 | \$0.00           | 0               | 157               | \$441,230.00  | 0               | 157               | \$441,230.00                |
| Industrial  |                 |                   |                  |                 |                   |               |                 |                   |                             |
| Primary industry building                         | 0               | 0                 | \$0.00           | 0               | 3                 | \$600.00      | 0               | 3                 | \$600.00                    |
| Storage building                                  | 0               | 0                 | \$0.00           | 0               | 1                 | \$15,000.00   | 0               | 1                 | \$15,000.00                 |
| Total:  | 0               | 0                 | \$0.00           | 0               | 4                 | \$15,600.00   | 0               | 4                 | \$15,600.00                 |
| Institutional ar                                  | nd Gover        | nmental           |                  |                 |                   |               |                 |                   |                             |
| Elementary school,<br>kindergarten                | 0               | 0                 | \$0.00           | 0               | 1                 | \$5,000.00    | 0               | 1                 | \$5,000.00                  |
| Religious building                                | 0               | 0                 | \$0.00           | 0               | 1                 | \$12,000.00   | 0               | 1                 | \$12,000.00                 |
| Total:  | 0               | 0                 | \$0.00           | 0               | 2                 | \$17,000.00   | 0               | 2                 | \$17,000.00                 |
| Residential                                       |                 |                   |                  |                 |                   |               |                 |                   |                             |
| Apartment   | 0               | 0                 | \$0.00           | 0               | 1                 | \$25,000.00   | 0               | 1                 | \$25,000.00                 |
| •   |                 |                   |                  | ·               |                   | ,             |                 |                   | Generated 2018/01/02 at 9:3 |

| Single House | 0 | 0 | \$0.00 | 0 | 2   | \$400.00     | 0 | 2   | \$400.00     |
|--------------|---|---|--------|---|-----|--------------|---|-----|--------------|
| Total:       | 0 | 0 | \$0.00 | 0 | 3   | \$25,400.00  | 0 | 3   | \$25,400.00  |
| Grand Total: | 0 | 0 | \$0.00 | 0 | 166 | \$499,230.00 | 0 | 166 | \$499,230.00 |