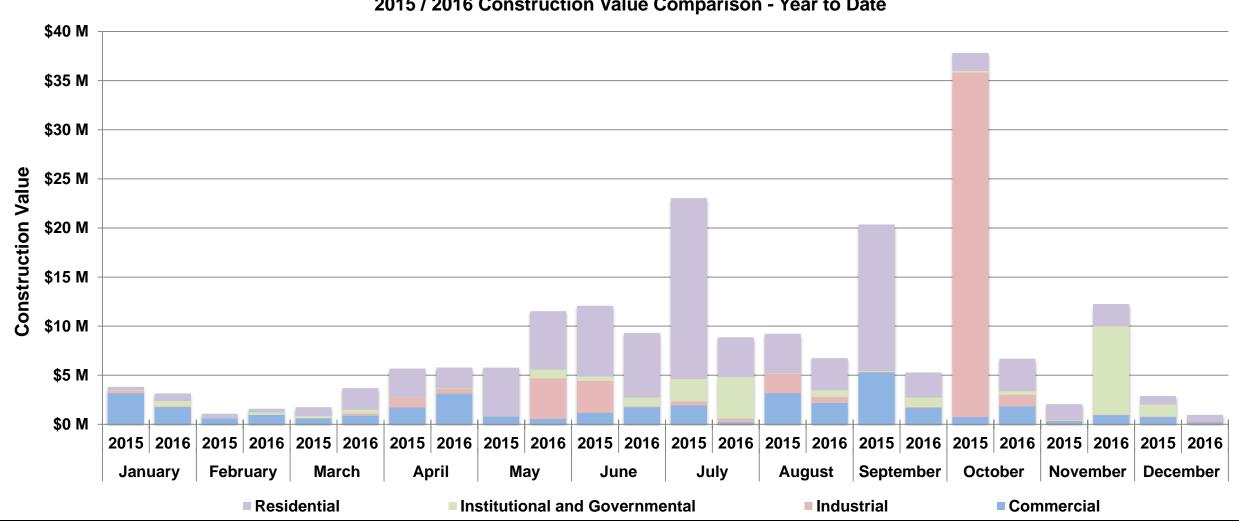
City of Sault Ste. Marie

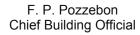
F.P. Pozzebon, CBCO Chief Building Official



#### **Community Development & Enterprise Services Building Division**

#### 2015 / 2016 Construction Value Comparison - Year to Date







Tel: (705) 759-5410 Fax: (705) 541-7165

## **BUILDING PERMITS SUMMARY**

2016/01/01 to 2016/12/31

		New Const	ruction	A	Alterations and	d Additions	Total			
Building Type	Num of Units	Num of Permits	Value of Work	Num of Units	Num of Permits	Value of Work	Num of Units	Num of Permits	Value of Work	
Commercial										
Convention center, exhibition building	0	0	\$0.00	0	2	\$39,500.00	0	2	\$39,500.00	
Hotel, hotel/motel, motor hotel	0	0	\$0.00	0	9	\$326,500.00	0	9	\$326,500.00	
Indoor recreational building	0	0	\$0.00	0	6	\$192,355.00	0	6	\$192,355.00	
Motel, cabin	0	0	\$0.00	0	1	\$12,000.00	0	1	\$12,000.00	
Motor vehicle show room (new and used)	0	0	\$0.00	0	1	\$56,000.00	0	1	\$56,000.00	
Office building	0	1	\$1,400,000.00	0	52	\$3,268,029.00	0	53	\$4,668,029.00	
Office complex	0	0	\$0.00	0	5	\$1,442,000.00	0	5	\$1,442,000.00	
Other accommodation	0	0	\$0.00	0	1	\$19,000.00	0	1	\$19,000.00	
Outdoor recreational building	0	0	\$0.00	0	2	\$3,500.00	0	2	\$3,500.00	
Restaurant	0	1	\$500,000.00	0	15	\$2,650,925.00	0	16	\$3,150,925.00	
Retail and wholesale outlets	0	1	\$1,500,000.00	0	33	\$1,798,401.74	0	34	\$3,298,401.74	
Retail complex	0	0	\$0.00	0	27	\$2,209,487.00	0	27	\$2,209,487.00	
Service station, repair garage and specialty shop	0	0	\$0.00	0	3	\$36,935.00	0	3	\$36,935.00	
Theatre and performing art center	0	0	\$0.00	0	4	\$517,756.42	0	4	\$517,756.42	
Total:	0	3	\$3,400,000.00	0	161	\$12,572,389.16	0	164	\$15,972,389.16	
Industrial										
Maintenance building	0	0	\$0.00	0	5	\$1,326,595.00	0	5	\$1,326,595.00	
Plant for	0	0	\$0.00	0	4	\$74,850.00	0	4	\$74,850.00 Generated 2017/01/03 at 10:56 A	

manufacturing, processing and assembling									
Primary industry building	0	0	\$0.00	0	5	\$418,026.00	0	5	\$418,026.00
Storage building	0	1	\$150,000.00	0	4	\$324,880.53	0	5	\$474,880.53
Transportation terminal	0	0	\$0.00	0	6	\$4,169,223.20	0	6	\$4,169,223.20
Utility building	0	2	\$581,590.00	0	5	\$314,428.67	0	7	\$896,018.67
Total:	0	3	\$731,590.00	0	29	\$6,628,003.40	0	32	\$7,359,593.40
Institutional ar	nd Gover	nmenta	ıl						
Day care, nursing home, rest home, home for the bl	0	0	\$0.00	0	13	\$325,270.00	0	13	\$325,270.00
Elementary school, kindergarten	0	0	\$0.00	0	8	\$11,331,959.00	0	8	\$11,331,959.00
Government legislative and administration building	0	0	\$0.00	0	9	\$2,332,837.00	0	9	\$2,332,837.00
Hospital	0	0	\$0.00	0	3	\$203,200.00	0	3	\$203,200.00
Library, museum, art gallery, aquarium, botanical	0	0	\$0.00	0	4	\$285,600.00	0	4	\$285,600.00
Other government building	0	0	\$0.00	0	3	\$441,900.00	0	3	\$441,900.00
Post-secondary institution	0	0	\$0.00	0	15	\$1,385,398.00	0	15	\$1,385,398.00
Religious building	0	0	\$0.00	0	7	\$30,806.84	0	7	\$30,806.84
Secondary school, high school, junior high school	0	0	\$0.00	0	8	\$1,586,970.00	0	8	\$1,586,970.00
University	0	0	\$0.00	0	3	\$762,989.00	0	3	\$762,989.00
Total:	0	0	\$0.00	0	73	\$18,686,929.84	0	73	\$18,686,929.84
Residential									
Apartment	0	0	\$0.00	39	80	\$4,324,035.41	39	80	\$4,324,035.41
Apartment - Condominium	0	0	\$0.00	0	6	\$64,623.50	0	6	\$64,623.50
Mobile home	0	0	\$0.00	0	1	\$2,300.00	0	1	\$2,300.00
Row House	23	5	\$2,700,000.00	0	16	\$292,738.55	23	21	\$2,992,738.55
Row House - Condominium	0	0	\$0.00	0	1	\$6,475.00	0	1	\$6,475.00
Semi-Detached or	6	4	\$1,880,000.00	1	15	\$81,278.00	7	19	\$1,961,278.00 Generated 2017/01/03 at 10:56 A

Grand Total:	66	52	\$20,469,710.00	40	1664	\$55,352,776.11	106	1716	\$75,822,486.11
Total:	66	46	\$16,338,120.00	40	1401	\$17,465,453.71	106	1447	\$33,803,573.71
Single House	37	37	\$11,758,120.00	0	1282	\$12,694,003.25	37	1319	\$24,452,123.25
Double (side by side), single-att	]								

F. P. Pozzebon Chief Building Official




# Community Development and Enterprise Services Building Division

Tel: (705) 759-5410 Fax: (705) 541-7165

#### **DEMOLITION PERMITS SUMMARY**

2016/01/01 to 2016/12/31

			<b>Z</b> 1	טוו טוסו ט	1 10 20 10	112/31			
	Ne	ew Construction	on	Δ	Iterations and	Additions		Total	
Building Type	Num of Units	Num of Permits	Value of Work	Num of Units	Num of Permits	Value of Work	Num of Units	Num of Permits	Value of Work
Commercial									
Office building	0	0	\$0.00	0	2	\$45,000.00	0	2	\$45,000.00
Office complex	0	0	\$0.00	0	1	\$10,000.00	0	1	\$10,000.00
Retail and wholesale outlets	0	0	\$0.00	-2	4	\$19,000.00	-2	4	\$19,000.00
Retail complex	0	0	\$0.00	0	1	\$100.00	0	1	\$100.00
Total:	0	0	\$0.00	-2	8	\$74,100.00	-2	8	\$74,100.00
Industrial									
Storage building	0	0	\$0.00	0	11	\$35,000.00	0	11	\$35,000.00
Total:	0	0	\$0.00	0	1	\$35,000.00	0	1	\$35,000.00
Institutional a	nd Gove	rnmenta							
Elementary school, kindergarten	0	0	\$0.00	0	3	\$342,000.00	0	3	\$342,000.00
Post-secondary institution	0	0	\$0.00	0	1	\$265,000.00	0	1	\$265,000.00
Religious building	0	0	\$0.00	0	2	\$6,850.00	0	2	\$6,850.00
Total:	0	0	\$0.00	0	6	\$613,850.00	0	6	\$613,850.00
Residential									
Apartment	0	0	\$0.00	-3	4	\$319,000.00	-3	4	\$319,000.00
Row House	0	0	\$0.00	0	1	\$100.00	0	1	\$100.00
Single House	0	0	\$0.00	-17	68	\$226,500.00	-17	68	\$226,500.00
Total:	0	0	\$0.00	-20	73	\$545,600.00	-20	73	\$545,600.00
Grand Total:	0	0	\$0.00	-22	88	\$1,268,550.00	-22	88	\$1,268,550.00






Tel: (705) 759-5410 Fax: (705) 541-7165

### **SIGN PERMITS SUMMARY**

2016/01/01 to 2016/12/31

			20 1	10/01/01	10 20 10/ 1/	2/3 1			
	N	lew Construction	<u>on</u>	AI	Iterations and A	Additions	1	Total	
Building Type	Num of Units	Num of Permits	Value of Work	Num of Units	Num of Permits	Value of Work	Num of Units	Num of Permits	Value of Work
Commercial									
Hotel, hotel/motel, motor hotel	0	0	\$0.00	0	1	\$200.00	0	1	\$200.00
Indoor recreational building	0	0	\$0.00	0	1	\$14,000.00	0	1	\$14,000.00
Motel, cabin	0	0	\$0.00	0	1	\$200.00	0	1	\$200.00
Office building	0	0	\$0.00	0	6	\$58,000.00	0	6	\$58,000.00
Restaurant	0	0	\$0.00	0	4	\$52,400.00	0	4	\$52,400.00
Retail and wholesale outlets	0	0	\$0.00	0	129	\$231,930.00	0	129	\$231,930.00
Retail complex	0	0	\$0.00	0	14	\$22,500.00	0	14	\$22,500.00
Service station, repair garage and specialty shop	0	0	\$0.00	0	1	\$62,000.00	0	1	\$62,000.00
Total:	0	0	\$0.00	0	157	\$441,230.00	0	157	\$441,230.00
Industrial									
Primary industry building	0	0	\$0.00	0	3	\$600.00	0	3	\$600.00
Storage building	0	0	\$0.00	0	1	\$15,000.00	0	1	\$15,000.00
Total:	0	0	\$0.00	0	4	\$15,600.00	0	4	\$15,600.00
Institutional an	nd Gover	nmental							
Elementary school, kindergarten	0	0	\$0.00	0	1	\$5,000.00	0	1	\$5,000.00
Religious building	0	0	\$0.00	0	1	\$12,000.00	0	1	\$12,000.00
Total:	0	0	\$0.00	0	2	\$17,000.00	0	2	\$17,000.00
Residential									
Apartment	0	0	\$0.00	0	1	\$25,000.00	0	1	\$25,000.00
<u> </u>						• •			Generated 2017/01/03 at 1

Single House	0	0	\$0.00	0	2	\$400.00	0	2	\$400.00
Total:	0	0	\$0.00	0	3	\$25,400.00	0	3	\$25,400.00
Grand Total:	0	0	\$0.00	0	166	\$499,230.00	0	166	\$499,230.00





Tel: (705) 759-5410 Fax: (705) 541-7165

### **BUILDING PERMITS SUMMARY**

#### 2015/01/01 to 2015/12/31

		New Const	ruction	A	Alterations and	d Additions	Total			
Building Type	Num of Units	Num of Permits	Value of Work	Num of Units	Num of Permits	Value of Work	Num of Units	Num of Permits	Value of Work	
Commercial										
Convention center, exhibition building	0	0	\$0.00	0	4	\$191,925.00	0	4	\$191,925.00	
Hotel, hotel/motel, motor hotel	0	0	\$0.00	0	6	\$157,647.20	0	6	\$157,647.20	
Indoor recreational building	0	0	\$0.00	0	8	\$208,850.00	0	8	\$208,850.00	
Laboratory and research center	0	0	\$0.00	0	1	\$40,000.00	0	1	\$40,000.00	
Motor vehicle show room (new and used)	0	1	\$273,000.00	0	1	\$2,500.00	0	2	\$275,500.00	
Office building	0	1	\$3,000,000.00	0	55	\$3,858,941.73	0	56	\$6,858,941.73	
Office complex	0	0	\$0.00	0	4	\$414,800.00	0	4	\$414,800.00	
Outdoor recreational building	0	0	\$0.00	0	4	\$54,500.00	0	4	\$54,500.00	
Restaurant	0	1	\$700,000.00	0	10	\$290,500.00	0	11	\$990,500.00	
Retail and wholesale outlets	0	1	\$500,000.00	0	31	\$1,406,036.38	0	32	\$1,906,036.38	
Retail complex	0	0	\$0.00	0	41	\$6,616,117.20	0	41	\$6,616,117.20	
Service station, repair garage and specialty shop	0	0	\$0.00	0	7	\$1,720,600.00	0	7	\$1,720,600.00	
Special building use	0	1	\$783,600.00	0	1	\$10,000.00	0	2	\$793,600.00	
Theatre and performing art center	0	0	\$0.00	0	1	\$4,000.00	0	1	\$4,000.00	
Total:	0	5	\$5,256,600.00	0	174	\$14,976,417.51	0	179	\$20,233,017.51	
Industrial										
Communication building	0	0	\$0.00	0	3	\$777,845.00	0	3	\$777,845.00	
			1			1			Generated 2017/01/03 at 10:57	

Engineering	0	0	\$0.00	0	2	\$127,000.00	0	2	\$127,000.00
Maintenance building	0	1	\$350,000.00	0	4	\$92,910.00	0	5	\$442,910.00
Plant for manufacturing, processing and assembling	0	1	\$35,000,000.00	0	6	\$303,490.00	0	7	\$35,303,490.00
Primary industry building	0	1	\$250,000.00	0	2	\$11,500.00	0	3	\$261,500.00
Storage building	0	1	\$10,000.00	0	6	\$120,700.00	0	7	\$130,700.00
Transportation terminal	0	1	\$3,000,000.00	0	8	\$2,122,151.92	0	9	\$5,122,151.92
Utility building	0	0	\$0.00	0	1	\$12,000.00	0	1	\$12,000.00
Total:	<u> </u>	5	\$38,610,000.00	0	32	\$3,567,596.92	0	37	\$42,177,596.92
Institutional a	nd Gove	rnment	al						
Clinic, health unit	0	0	\$0.00	0	1	\$1,200.00	0	1	\$1,200.00
Day care, nursing home, rest home, home for the bl	0	0	\$0.00	0	30	\$71,964.04	0	30	\$71,964.04
Elementary school, kindergarten	0	0	\$0.00	0	11	\$3,590,240.00	0	11 	\$3,590,240.00
Government legislative and administration building	0	0	\$0.00	0	6	\$31,437.00	0	6	\$31,437.00
Hospital	0	0	\$0.00	0	1	\$1,600.00	0	1	\$1,600.00
Library, museum, art gallery, aquarium, botanical	0	0	\$0.00	0	2	\$2,800.00	0	2	\$2,800.00
Other government building	0	0	\$0.00	0	4	\$32,487.00	0	4	\$32,487.00
Post-secondary institution	0	0	\$0.00	0	3	\$124,500.00	0	3	\$124,500.00
Religious building	0	0	\$0.00	0	19	\$535,115.00	0	19	\$535,115.00
Secondary school, high school, junior high school	0	0	\$0.00	0	5	\$216,800.00	0	5	\$216,800.00
University	0	0	\$0.00	0	6	\$307,200.00	0	6	\$307,200.00
Total:	0	0	\$0.00	0	88	\$4,915,343.04	0	88	\$4,915,343.04
Residential									
Apartment	105	3	\$14,700,000.00	0	81	\$3,216,652.45	105	84	\$17,916,652.45
Apartment - Condominium	0	0	\$0.00	40	11	\$9,673,560.00	40	11	\$9,673,560.00
Mobile home	0	0	\$0.00	0	1	\$1,200.00	0	1	\$1,200.00
									Generated 2017/01/03 at 10:

Row House	7	2	\$1,194,000.00	0	101	\$120,458.78	7	103	\$1,314,458.78
Semi-Detached or Double (side by side) - Condomini	0	0	\$0.00	0	2	\$46,500.00	0	2	\$46,500.00
Semi-Detached or Double (side by side), single-att	4	3	\$725,000.00	0	34	\$71,572.52	4	37	\$796,572.52
Single House	57	58	\$16,771,800.00	5	1030	\$11,712,159.02	62	1088	\$28,483,959.02
Total:	173	66	\$33,390,800.00	45	1260	\$24,842,102.77	218	1326	\$58,232,902.77
Grand Total:	173	76	\$77,257,400.00	45	1554	\$48,301,460.24	218	1630	\$125,558,860.24





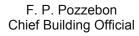
Tel: (705) 759-5410 Fax: (705) 541-7165

#### **DEMOLITION PERMITS SUMMARY**

2015/01/01 to 2015/12/31

			20	15/01/01	1 to 2015/	12/31			
	Ne	ew Constructi	on	A	Iterations and	Additions		Total	
Building Type	Num of Units	Num of Permits	Value of Work	Num of Units	Num of Permits	Value of Work	Num of Units	Num of Permits	Value of Work
Commercial									
Hotel, hotel/motel, motor	0	0	\$0.00	0	1	\$20,000.00	0	1	\$20,000.00
Motor vehicle show room (new and used)	0	0	\$0.00	0	2	\$139,400.00	0	2	\$139,400.00
Office building	0	0	\$0.00	0	2	\$13,000.00	0	2	\$13,000.00
Office complex	0	0	\$0.00	0	1	\$2,500.00	0	1	\$2,500.00
Outdoor recreational building	0	0	\$0.00	0	1	\$10,000.00	0	1	\$10,000.00
Retail and wholesale outlets	0	0	\$0.00	0	3	\$167,000.00	0	3	\$167,000.00
Total:	0	0	\$0.00	0	10	\$351,900.00	0	10	\$351,900.00
Industrial Plant for manufacturing, processing and assembling	0	0	\$0.00	0	2	\$700,000.00	0	2	\$700,000.00
Primary industry building	0	0	\$0.00	0	1	\$8,500.00	0	1	\$8,500.00
Storage building	0	0	\$0.00	0	1	\$90,000.00	0	1	\$90,000.00
Total:	0	0	\$0.00	0	4	\$798,500.00	0	4	\$798,500.00
Institutional and	d Gover	nmental							
Elementary school, kindergarten	0	0	\$0.00	0	2	\$12,500.00	0	2	\$12,500.00
Religious building	0	0	\$0.00	0	1_	\$1,000.00	0	1_	\$1,000.00
Total:		0	\$0.00	0	3	\$13,500.00	0	3	\$13,500.00
Residential									
Apartment	0	0	\$0.00	-4	5	\$22,000.00	-4	5	\$22,000.00
Single House	0	0	\$0.00	-31	72	\$333,511.00	-31	72	\$333,511.00
									Generated 2017/01/03 at 10

Total:	0	0	\$0.00	-35	77	\$355,511.00	-35	77	\$355,511.00
Grand Total:	0	0	\$0.00	-35	94	\$1,519,411.00	-35	94	\$1,519,411.00





Tel: (705) 759-5410 Fax: (705) 541-7165

### **SIGN PERMITS SUMMARY**

2015/01/01 to 2015/12/31

	Ne	ew Construction	on	Al	terations and A	Additions	Total		
Building Type	Num of Units	Num of Permits	Value of Work	Num of Units	Num of Permits	Value of Work	Num of Units	Num of Permits	Value of Work
Commercial									
Hotel, hotel/motel, motor hotel	0	0	\$0.00	0	1	\$80,000.00	0	1	\$80,000.00
Motor vehicle show room (new and used)	0	0	\$0.00	0	4	\$32,000.00	0	4	\$32,000.00
Office building	0	0	\$0.00	0	3	\$5,000.00	0	3	\$5,000.00
Restaurant	0	0	\$0.00	0	4	\$13,200.00	0	4	\$13,200.00
Retail and wholesale outlets	0	0	\$0.00	0	136	\$146,150.00	0	136	\$146,150.00
Retail complex	0	0	\$0.00	0	12	\$322,400.00	0	12	\$322,400.00
Service station, repair garage and specialty shop	0	0	\$0.00	0	5	\$75,200.00	0	5	\$75,200.00
Total:	0	0	\$0.00	0	165	\$673,950.00	0	165	\$673,950.00
Primary industry building Transportation terminal	0 0	0	\$0.00 \$0.00	0	8 2	\$9,800.00 \$50,000.00	0	8 2	\$9,800.00 \$50,000.00
Total:	0	0	\$0.00	0	10	\$59,800.00	0	10	\$59,800.00
Institutional and	l Govern	mental							
Other government building	0	0	\$0.00	0	1	\$200.00	0	1	\$200.00
Religious building	0	0	\$0.00	0	1	\$200.00	0	1	\$200.00
Secondary school, high school, junior high school	0	0	\$0.00	0	2	\$46,000.00	0	2	\$46,000.00
Total:	0	0	\$0.00	0	4	\$46,400.00	0	4	\$46,400.00
Residential									
Single House	0	0	\$0.00	0	3	\$600.00	0	3	\$600.00
<del>-</del>	-								Generated 2017/01/03 at 10:5

Total:	0	0	\$0.00	0	3	\$600.00	0	3	\$600.00
Grand Total:	0	0	\$0.00	0	182	\$780,750.00	0	182	\$780,750.00